

# Valve Ve

Disconnection of the gas supply in diaphragm gas meters

# **Applications**

Media: natural gas, propane and butane

Industries: gas industry

Tasks: remote gas supply connection/disconnection in

diaphragm gas meters


## **Brief information**

The implementation of smart metering offers customers and utility companies many new possibilities. One of these is the remote reading of data.

By replacing conventional diaphragm gas meters, smart meters with additional functionality can be used, e.g. remote connection and disconnection of the gas supply internally within the meter itself. This significantly reduces the costs and labour caused by consumers in default of payment.

An important safety criterion when using remotely switchable diaphragm gas meters is the reconnection of gas supply.

First, the end customer acknowledges that his installation is in due condition thus allowing the valve to be opened. Then the gas meter checks whether the customer's installation is in due condition, i.e. that its appliances are closed.



# BY CAST STREET S

# Main features

- Enables remote disconnection of the gas supply
- Safe re-establishment of the gas supply
- Protected against unintentional opening of the valve
- Gas enable only once all of the customer's gas appliances are closed
- No energy consumed when valve is open or closed
- Low energy consumption during activation
- Detection of open and closed positions

### Remote shut-down

The integrated valve is open on delivery as standard.

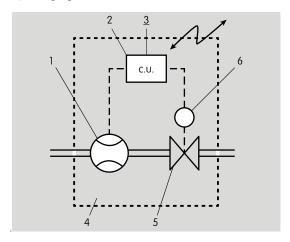
In the event of remote disconnection, the smart gas meter receives a command to close from the data management software. This signal is forwarded to the gear motor of the integrated valve. The valve is closed and thus the gas supply is shut off.

The gas meter carries out an automatic flow rate measurement to check whether the customer's gas appliances are closed.

If the flow rate or the volume measured during the testing time is lower than the defined value, the appliances are regarded as being closed. The valve remains open and the gas supply which had been disconnected is re-established.

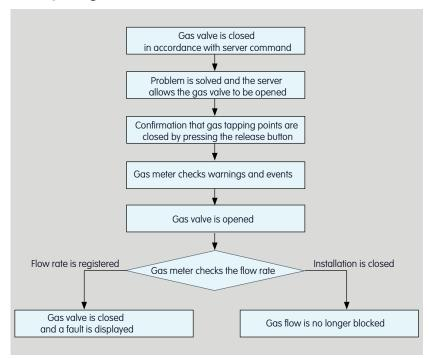
If the customer's gas appliances are open, however, and the test registers a flow rate or volume which is above the defined value, the valve is closed immediately. This test can be repeated several times on the gas meter.

If it is not possible to re-establish the gas supply due to increased leakage rates, the data management software must release the valve for opening again.



- 1. Flow meter
- 2. Electronic control unit
- 3. Customer release button
- 4. Gas meter housing
- 5. Integrated valve
- 6. Valve actuator

# Safe opening of the valve thanks to flow detection



### **Technical data**

Ambient temperature	-25 °C to +55 °C
Opening time incl. flow rate measurement	< 2 min.
Opening and closing times of the valve	approx. 5 s (max. 15 s)
Max. operating pressure for valve operation	100 mbar
Max. operating pressure of the gas meter	500 mbar
pressure absorption BK-G4 to EN1359	< 2 mbar
Leakage rate when closed	max. 1 l/h up to 100 mbar

30022

### **Your contacts**

Germany
Elster GmbH
Steinern Str. 19 – 21
55252 Mainz-Kastel
T +49 6134 605 0
F +49 6134 605 390
info-instromet-GE4N@honeywell.com
www.elster-instromet.com

Belgium
Elster-Instromet N.V.
Rijkmakerlaan 9
2910 Essen
T +32 3 670 0700
F +32 3 667 6940
pmtsalesessen@honeywell.com
www.elster-instromet.com

Singapore
Elster-Instromet Sdn. Bhd.
(Singapore Branch)
17 Changi Business Park Central 1
Honeywell Building
Singapore 486073
T +65 6247 7728
F +65 6247 7729
sales-SG@elster.com

Subject to change without prior notice · All rights reserved